

July 23, 2023

GLOBAL MARKETS

Indices	Closing	Cha	nge	Perforn	nance
maices	Level	Value	(%)	MTD (%)	YTD (%)
Global					
S&P 500	4,536.3	1.5	0.0	1.9	18.1
Dow Jones Ind. Average	35,227.7	2.5	0.0	2.4	6.3
Nasdaq 100	15,425.7	(40.4)	(0.3)	1.6	41.0
FTSE 100	7,663.7	17.7	0.2	1.8	2.8
DAX 30	16,177.2	(27.0)	(0.2)	0.2	16.2
CAC 40	7,432.8	47.9	0.7	0.4	14.8
BIST 100	6,687.8	5.7	0.1	16.1	21.4
Nikkei	32,314.5	(150.5)	(0.6)	(2.7)	23.8
Hang Seng	19,075.3	147.2	0.8	0.8	(3.6)
Shanghai Composite	3,167.7	(1.8)	(0.1)	(1.1)	2.5
BSE Sensex	66,684.3	(887.6)	(1.3)	3.0	9.6
GCC					
QE Index	10,446.1	67.6	0.7	3.7	(2.2)
Saudi Arabia (TASI)	11,755.9	3.3	0.0	2.6	11.5
UAE (ADX)	9,629.3	(36.2)	(0.4)	0.8	(5.7)
UAE (DFM)	3,986.4	(1.4)	(0.0)	5.1	19.5
Kuwait (KSE)	7,320.0	32.9	0.5	4.1	0.4
Oman (MSM)	4,809.8	(4.8)	(0.1)	0.9	(1.3)
Bahrain (BAX)	1,976.9	(9.0)	(0.5)	1.0	4.3
MSCI GCC	711.7	(0.1)	(0.0)	2.9	2.6
Dow Jones Islamic	5,796.7	(6.2)	(0.1)	1.5	19.9
Commodity					
Brent (USD/bbl)	81.1	1.4	1.8	8.2	(1.3)
WTI (USD/bbl)	77.1	1.4	1.9	9.1	0.2
Natural Gas (USD/mmBTU)	2.7	(0.0)	(1.6)	(3.0)	(32.0)
Gold Spot (USD/t oz.)	1,964.3	(4.0)	(0.2)	2.2	6.8
Copper (USD/lb)	3.8	(0.0)	(0.4)	1.7	1.0
Source: Refinitiv Eikon					

QATAR MARKET OVERVIEW

GCC Fundamentals	P/E (x)	Р/В (x)	Dividend Yield (%)	Value Traded (USD mn)
Qatar All Share	12.0	1.2	4.4	140.2
DSM 20	12.1	1.3	4.7	85.5
Saudi Arabia (TASI)	18.5	2.2	3.0	1,554.1
UAE (ADX)	16.1	2.4	2.2	248.5
UAE (DFM)	10.1	1.4	4.4	69.3
Kuwait (KSE)	16.7	1.5	3.0	254.3
Oman (MSM)	10.2	0.8	5.0	1.7
Bahrain (BAX)	7.5	0.8	6.5	3.2

Qatar Trading Activity	Close	1D Ch	ange	Performance		Vol.	P/E
	Price	Value	(%)	YTD (%)	YoY (%)	('000)	TTM
Top Gainers							
QATAR OMAN INV	0.8	0.1	10.0	48.2	14.8	12,663.4	74.9
SALAM INTL INV	0.8	0.0	5.1	27.0	(7.6)	91,325.6	16.4
QA ISLAMIC BK	19.2	0.5	2.8	3.3	(23.3)	1,809.5	11.5
MEDICARE GROUP	6.3	0.2	2.8	2.3	(8.6)	547.7	22.3
OOREDOO QS	11.7	0.3	2.2	26.7	33.7	572.3	14.0
Top Losers							
DLALA' BROKERA	1.4	(0.1)	(4.2)	23.6	(36.7)	4,060.3	NA
DAMAAN ISL INS	3.6	(0.1)	(3.0)	(2.1)	NA	6.2	8.7
QA INDUS MANF	2.9	(0.1)	(2.9)	(11.2)	(19.9)	49.9	8.5
DOHA INS CO	2.3	(0.0)	(1.7)	16.7	10.0	363.0	8.7
WIDAM FOOD CO	2.5	(0.0)	(1.7)	23.8	(11.5)	3,386.4	NA

Source: Refinitiv Eikon; Note: Prices are in local currency.

MARKET COMMENTARY

Global

US stocks ended mixed on Friday, with the Dow Jones Industrial Average rising marginally to notch its 10th straight day of advances, its longest rally in almost six years. The DJIA was up 0.01%, the S&P 500 gained 0.03% and Nasdaq 100 declined 0.3%.

European shares rose to end the week higher, while German stocks lagged as SAP's bleak revenue forecast weighed on the tech sector, which also recorded its biggest weekly drop this year. The pan-European STOXX 600 index edged 0.3% higher, rising for the fourth straight session.

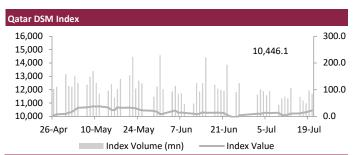
Japan's Nikkei share average ended lower 0.6%, as the tumble in chiprelated shares accelerated tracking a sell-off in US peers. China stocks closed flat as new measures aimed to help the auto and electronics sectors failed to lift sentiment while Hong Kong shares climbed.

GCC

Most stock markets in the Gulf were subdued on Thursday, extending losses from the previous session after a weak economic forecast for the region. Saudi Arabia's benchmark index was flat. Dubai's main share index finished flat towards negative territory a day after snapping eight sessions of gains. In Abu Dhabi, the index dropped 0.4%, hit by a 1.5% fall in the First Abu Dhabi Bank ahead of an earnings announcement. Friday was a public holiday; therefore, markets were closed.

Qatar

Qatar's benchmark index gained 0.7%, help by the Qatar Oman for Investment up (10%) and the Salam International (+5.1%) were the top gainer of the day. Out of the 48 traded stocks, 25 advanced, 19 declined and 4 remained unchanged. Total traded volume in the market was higher than the previous trading session. The Telecoms index up 1.6% and the Banks and Financial Services index advanced by 0.9%, while Insurance index declined by 0.8%.



Source: Refinitiv Eikon

QE Sector Indices	Closing Level	1D Change (%)
Banks & Financial Services	4,335.6	0.9
Consumer Goods & Services	7,884.1	0.1
Industrials	3,896.5	(0.1)
Insurance	2,379.1	(0.8)
Real Estate	1,555.6	0.3
Telecoms	1,738.1	1.6
Transportation	4,848.2	0.4
Source: Refinitiv Eikon		
Qatar Trading Summary	Buy (%)	Sell (%)
Qatari Individuals	38.3	41.4
Qatari Institutions	21.1	25.1
Qatari – Total	59.4	66.5
Foreign Individuals	15.2	17.3
Foreign Institutions	25.4	16.2
Foreign – Total	40.6	33.5
Source: Oatar Exchange		

Source: Qatar Exchange



Commercial Bank Financial Services (L.L.C.) PO Box 3232, Doha, State of Qatar Tel: +974 4449 5522 Fax: +974 444 19578 **البنك التجاري للخدمات المالية (ذ.م.م.)** ص.ب ٣٣٣٣، الدوحة، قطر هاتف: ٥٥٢٢ ESE9 ٩٧٢+ فاكس: ١٩٥٨٩ ESE8 ٩٩٠+

July 23, 2023

GLOBAL NEWS

- The Federal Reserve of the US has started a long-awaited program that will strive to revolutionize the country's financial system by eventually allowing regular Americans to send and receive payments in seconds, 24 hours a day, seven days a week, the central bank revealed. (Source: Reuters)
- Comerica and Huntington Bancshares sharply cut their interest income growth forecasts for 2023, the latest US banks to sound the alarm over faltering loan demand and a rise in deposit costs. (Source: Reuters)
- The European Central Bank will raise interest rates by 25 BPS on July 27, according to all economists in a Reuters poll, a slight majority of whom were now also expecting another hike in September. (source: Reuters)
- British retail sales grew faster than expected in June despite continued high inflation, thanks to unusually hot weather and a rebound in food sales after King Charles' coronation disrupted spending in May, official figures showed. (*Source: Reuters*)
- According to a research institute, the average unit price of a new condominium in Tokyo's 23 central wards in the first H1-23 reached a record high of JPY 129.6mn (USD 930,000), owing mostly to high material prices and building costs. (Source: Mainichi)
- Japan's consumer inflation accelerated to 3.3% in June from a year earlier, government data showed, in a fresh sign of broadening price hikes that could fuel speculation of a policy tweak by the Bank of Japan. (Source: Reuters)
- Chinese authorities announced measures intended to help boost sales of automobiles and electronics with the goal of shoring up a sluggish economy, but the steps failed to impress investors who have been clamouring for stronger stimulus. (*Source: Cina Daily*)
- China will soon roll out a series of policy measures to support more private investment and boost private enterprises as part of a package of measures to bolster corporate confidence and revive economic recovery, the country's top economic regulator said. (Source: China Daily)
- Turkiye is set to benefit from USD 11.5bn worth of financing deals with the UAE as government agencies from both countries signed two MoU to help with earthquake relief work and boost trade ties. (source: China Daily)

GCC NEWS

- Bloomberg reported that the UAE plans to quadruple its GDP to more than USD 800bn by the end of the decade, citing a government minister. According to the estimate, the UAE's GDP would grow by about 8% in 2022, due in part to increasing oil prices and output. The IMF predicts that GDP will increase at a slower rate of 3.5% this year. (Source: Zawya)
- First Abu Dhabi Bank, the UAE's largest lender by assets, announced that its Q2-23 earnings increased 61% YoY due to higher interest and non-interest revenue. The bank reported a net profit of AED 4.2bn (USD 1.14bn) for the quarter. (*Source: Zawya*)
- OPEC+'s current initiatives to support the oil market are sufficient for the time being, according to UAE Energy Minister Suhail al-Mazrouei, but the organization is only a phone call away if more steps are required. OPEC+ and its allies, led by Russia, produce almost 40% of the world's petroleum. To support the market, the company has been reducing supplies since late 2022. (*source: Zawya*)
- Abu Dhabi Commercial Bank achieved a great performance in the Q2-23, owing to broad-based income growth and improved efficiency measures. The bank's net profit of AED 1.932bn (USD 525.99mn)

increased by 3% QoQ and 23% YoY, while the H1-23 net profit of AED 3.811bn (USD 1.037bn) increased by 25% YoY. (Source: Zawya)

- According to the most recent official statistics, Saudi Arabia's holdings of US government bonds fell 1.76%, or USD 2bn, MoM, to USD 111.3bn in May. This comes as the Kingdom's holdings of the financial instruments stood at USD 113.3bn during the month of April. (Source: Arab News)
- Saudi Aramco has finalized its USD 3.4bn acquisition of a 10% share in China-based Rongsheng Petrochemical Co. According to a press statement, the transaction symbolizes Aramco's continuous expansion of its downstream position in China. (Source: Trade Arabia)
- Sultan Al-Marshad, CEO of the Saudi Fund for Development, signed a USD 10mn development loan deal with Isacc Chester Cooper, deputy prime minister and minister of The Bahamas Ministry of Tourism, Investments, and Aviation. (Source: Arab News)
- Saudi Arabia's investments in the oil sector are expected to accelerate further as a delegation comprising Mohammed Abdulrahman Al-Ibrahim, the Kingdom's assistant minister for oil and gas, met his Iraqi counterpart in Baghdad. (Source: Arab News)
- In a bid to unlock the full potential of Saudi Arabia's camel dairy industry, the Kingdom's sovereign wealth fund has launched a new firm to explore opportunities in this sector. (Source: Arab News)
- IDO Investments, the venture capital arm of Oman Investment Authority (OIA), is among several international companies to have invested in Energy Dome, an Italian-based tech start-up behind the revolutionary CO2 Battery – an energy storage system that makes solar and wind power dispatchable 24/7. (Source: Times of Oman)
- The number of Bahrainis who found work increased somewhat in the first Q1-23. According to the most recent Social Insurance Organization figures, 2,595 citizens were employed in the first quarter of 2023, up from 2,405 in the same period last year. (Source: Arab News)
- Kuwait's trade surplus with Japan fell 33.4% YoY to JPY 67.9bn (USD 487mn) in June, the third straight month of decline owing to sluggish exports, according to government statistics. But Kuwait stayed in black ink with Japan for 15 years and five months, as exports offset imports in value, the Finance Ministry said. (Source: Gulf News)

QATAR NEWS

- To stimulate the real estate industry, the Qatar Central Bank amended real estate financing (mortgage) laws, including setting limitations for awarding real estate financing to Qataris, residents, and nonresidents. (The Peninsula)
- The Industrial Production index in May 2023 reached 99.7 points decreased by 6.3% compared to the previous month (April 2023), and increased by 1.1%, when compared to the corresponding month in 2022. (Source: Gulf News)
- Woqod Group's net profit for the period (excluding minority rights) was QAR 440mn, compared to QAR 501mn in the same period of the previous year 2022, a drop of QAR 61mn, or a 12% decline. (source: The Peninsula)
- Qatar Central Bank issued QAR 500mn in treasury notes with a oneweek maturity date of July 27 and an interest rate of 5.5050%. QCB issued treasury bills totaling QAR 1.5bn during the month of July. (Source: Gulf News)
- Qatar has the fastest growth in cybersecurity expenditure in the Middle East, according to the Investment Promotion Agency Qatar (IPA Qatar), with a projected budget of more than USD 1.64bn by 2026. (Source: Gulf News)



July 23, 2023

البنك التجاري للخدمات المالية (ذ.م.م.) ص.ب ٣٢٣٢، الدوحة، قطر هاتف: ٦٢٥١ ٩٤٤٩ ع٩٧+ فاكس: ٨٧٥٩١ عععع ع٧٩+

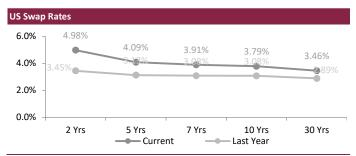
Commercial Bank Financial Services (L.L.C.) PO Box 3232, Doha, State of Qatar Tel: +974 4449 5522 Fax: +974 444 19578

Currencies	Value	Currencies	Value
EUR/USD	1.1155	USD/QAR	3.6414
USD/JPY	141.8200	EUR/QAR	4.0613
GBP/USD	1.2884	JPY/QAR	0.0257
USD/CHF	0.8657	GBP/QAR	4.6919
USD/CAD	1.3223	CHF/QAR	4.2063
AUD/USD	0.6726	CAD/QAR	2.7540
NZD/USD	0.6167	AUD/QAR	2.4496
USD/INR	81.4800	INR/QAR	0.0447
USD/TRY	26.9729	TRY/QAR	0.1350
USD/ZAR	17.9295	ZAR/QAR	0.2031
USD/BRL	4.7795	BRL/QAR	0.7619

INTERBANK OFFERING & US SWAP RATES

Duration	Overnight	1 Week	1 Month	3 Month	1 Year
LIBOR	5.06	0.08	5.41	5.61	6.04
EURIBOR	(0.65)	3.39	3.50	3.72	4.16
QAIBOR	5.60	5.65	5.75	6.00	6.13
SAIBOR	5.55	5.51	5.61	5.94	5.94
EIBOR	5.01	5.14	5.28	5.36	5.53
BMIBOR	5.82	6.06	6.76	6.63	6.80
KIBOR	2.31	3.56	3.94	4.19	4.63

Source: Refinitiv Eikon



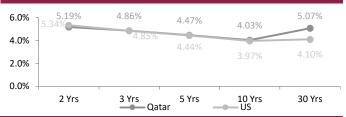
Source: Refinitiv Eikon

FX Commentary

The USD soared against the JPY after Reuters reported the Bank of Japan is leaning toward keeping its dovish monetary policy next week. The US Dollar index was up 0.3% at 101.08.

The EUR/USD traded down 0.1% at 1.1125. The GBP/USD went down 0.1% at 1.2854, its longest stretch of daily losses since last September. The USD/JPY traded up 1.4% at 141.82 after data showed Japan's CPI rose 3.3% in June from a year earlier, remaining above the Bank of Japan's 2% target. The USD/CNY traded up 0.1% at 7.1878, the country's biggest state-owned banks had intervened in currency markets to support the CNY. The USD/CAD went up 0.4% at 1.3223. The risk-sensitive AUD/USD traded down 0.8% at 0.6726 and the NZD/USD traded down 1% at 0.6167.

SOVEREIGN YIELD CURVES & CDS SPREAD Qatar vs US Treasuries Yields



Source: Refinitiv Eikon, Investing.com

5 Years CDS	Spread	6M Change	5 Years C
US	19.7	(12.8)	Turkey
UK	28.6	6.0	Brazil
Germany	14.0	(2.0)	Egypt
France	25.0	0.0	Abu Dhabi
Italy	88.6	(18.8)	Bahrain
Greece	70.6	(38.0)	Dubai
Russia	13,775.2	0.0	Qatar
Japan	16.5	(9.7)	Saudi Arabia

Source: Refinitiv Eikon, worldgovernmentbonds.com

GCC COMPANY RESULTS

Company Name	Revenues (mn)	YoY (%)	QoQ (%)	Net Profit (mn)	YoY (%)	QoQ (%)
Advanced Petrochemical Co	582.0	-28.5	-7.2	NA	NA	NA
First Abu Dhabi Bank	7122.6	27.0	-0.6	4211.2	44.9	7.2
Abu Dhabi Commercial Bank	4434.6	14.0	3.6	1932.8	22.7	2.9
Yanbu National Petrochemicals	1322.9	-35.8	98.3	27.4	-90.5	NA
Source: Refinitiv Eikon: Note: All figures a	ro in local surronsu					

nitiv Eikon; Note: All figures are in local currenc



البنك التجاري للخدمات المالية (ذ.م.م.) ص.ب ١٣٣٣، الدوحة، قطر هاتف: ٥١٢٥ ١٢٤٩ ٩٧٤ فاكس: ١٩٥٧ ١٤٤٤ ٩٧٤

Commercial Bank Financial Services (L.L.C.) PO Box 3232, Doha, State of Qatar Tel: +974 4449 5522 Fax: +974 444 19578

July 23, 2023

QSE MAIN FINANCIAL INDICATORS (as on 20th July 2023)

Company	Dividend Yield	P/B Ratio	P/E Ratio	EPS	BV/Share	Stock Price	Company
Company	(%)	(x)	(x)	(QR)	(QR)	(QR)	Company
QNB	3.75	1.44	10.72	1.44	11.38	16.00	QNB
Qatar Islamic Bank	3.26	1.65	11.45	1.62	11.54	19.18	المصرف
Comm. Bank of Qatar	4.24	0.98	9.01	0.62	6.31	5.90	التجاري
Doha Bank	4.53	0.37	8.97	0.25	4.54	1.66	بنك الدوحة
Ahli Bank	4.94	1.32	13.65	0.29	3.13	4.05	الاهلي
Intl. Islamic Bank	4.00	1.72	15.34	0.64	6.00	10.01	الدولي
Rayan	4.03	0.96	22.27	0.14	2.59	2.48	الريان
Qatar First Bank (QFC)	0.00	1.54	23.06	0.07	1.17	1.59	الأول QFC
National Leasing	3.57	0.66	20.28	0.04	1.32	0.84	الاجارة
Dlala	0.00	1.46	0.00	-0.14	0.70	1.41	دلالة
Qatar Oman	0.00	1.05	74.92	0.01	0.82	0.82	قطروعمان
Inma	1.02	1.87	58.80	0.17	2.67	4.89	إنماء
Banks & Financial Services	3.72	1.24	11.51	0.77	5.20		البنوك والخدمات المالية
Zad Holding Company	4.26	2.95	20.63	0.68	4.47	13.86	زاد
Qatar German Co. Med	0.00	7.97	280.37	0.01	0.30	2.40	الطبية
Salam International	0.00	0.63	16.39	0.05	1.24	0.78	السلام
Medicare	4.14	1.79	22.32	0.28	3.70	6.35	الرعاية
Cinema	1.96	1.49	59.44	0.04	2.12	3.06	االسينما
Qatar Fuel	5.45	1.89	16.26	1.08	9.25	16.50	۔ قطر للوقود
Widam	0.00	2.71	0.00	-0.34	1.08	2.52	ودام
Mannai Corp.	1.76	2.71	0.00	-0.60	2.16	5.68	مجمع المناعي
Al Meera	3.10	1.83	14.96	0.95	7.59	14.11	. ع ي الميرة
Baladna	0.00	1.25	37.84	0.04	1.18	1.49	ىلدنا
Consumer Goods & Services	4.24	1.75	18.09	0.25	3.22		الخدمات والسلع الاستهلاكية
Ind. Manf. Co.	4.56	0.78	8.49	0.32	3.71	2.85	التحويلية
National Cement Co.	7.64	0.88	12.01	0.35	4.71	3.93	الاسمنت
Industries Qatar	9.05	2.01	10.10	1.46	6.94	12.15	صناعات قطر
The Investors	0.00	1.66	20.41	0.11	1.41	2.22	المستثمرين
Electricity & Water	5.27	1.41	11.65	1.55	13.75	18.01	کھریاء وماء
Aamal	5.81	0.71	14.99	0.06	1.25	0.86	أعمال
Gulf International	4.85	1.09	13.09	0.16	1.94	2.06	الخليج الدولية
Mesaieed	5.73	1.48	15.14	0.14	1.39	1.92	مسيعيد
Investment Holding	0.00	1.66	20.41	0.11	1.41	2.22	استثمار القابضة
QAMCO	6.95	1.13	9.36	0.16	1.22	1.30	قامكو
Industrials	7.30	1.38	11.12	0.38	2.68	1.00	الصناعات
Qatar Insurance	0.00	0.92	24.67	0.02	2.40	2.25	قطر
Doha Insurance	6.49	1.04	8.68	0.20	2.30	2.31	الدوحة
General Insurance	0.00	0.25	0.00	-0.61	5.19	1.30	العامة
Alkhaleej Takaful	3.65	1.28	12.13	0.20	2.16	2.74	الخليج التكافلي
Islamic Insurance	5.24	3.10	11.63	0.73	3.04	8.59	الاسلامية
QLM	4.39	1.83	13.18	0.24	1.62	2.85	كريوال إم كيو إل إم
Insurance	1.53	0.82	0.00	0.01	2.33	2.05	ليو إن إم التأمين
United Dev. Company	4.66	0.38	10.56	0.11	3.14	1.18	المتحدة للتنمية
Barwa	6.71	0.30	8.86	0.29	5.47	2.61	بينافعان للنشية. بروة
Ezdan Holding	0.00	0.89	1240.66	0.00	1.26	1.13	بروه إزدان القابضة
Mazaya	0.00	0.85	24.25	0.00	0.88	0.84	إرداق العابضة مزايا
Real Estate	4.61	0.48	11.65	0.04	1.90	0.84	العقارات العقارات
Ooredoo	3.69	1.52	14.03	0.74	7.59	11.66	Ooredoo
Vodafone Qatar	5.21	1.52	14.03	0.12	1.14	1.92	0012000 فودافون قطر
Telecoms	4.05	1.79	14.33	0.12	3.92	1.92	فودافون فطر الاتصالات
Qatar Navigation	3.44	0.73	14.33	0.89	14.12	10.16	الانصالات الملاحة
		0.73					
Gulf warehousing Co	2.91		8.29	0.41	3.81	3.44	مخازن ناقلات
Nakilat Transportation	3.07 3.21	2.17 1.15	16.14 13.41	0.26 0.37	2.03 4.07	4.23	نافلات النقل

Source: Refinitiv Eikon; Note: The above-mentioned indicators were calculated according to the latest reliable financial data.

DISCLAIMER

It is understood that any opinions expressed by Commercial Bank Financial Services or its affiliates as to the commentary, market information, and future direction of prices of specific securities reflects the views of the individual analyst who issued them, and not necessarily represent the views of Commercial Bank Financial Services or its affiliates in any way. In no event shall CBFS or its affiliates have any liability for any direct or indirect losses incurred in connection with any decision made, action or inaction taken by any party in reliance upon the information provided in this materials or for any delays, inaccuracies, errors in, or omissions of the said information.



Contact: Commercial Bank Financial Services Dealing Room

+974 - 44495050 www.cbfin.qa